FUMES: Fugitive and Unburned Methane Emissions from Ships Characterizing methane emissions from LNG-fueled ships using drones, helicopters, and on-board measurements

Presented by: Bryan Comer, Marine Program Director, ICCT Jörg Beecken, Senior Research and Project Manager, Explicit ApS Ruud Verbeek, Senior Technical Consultant, TNO

March 14, 2024



Agenda

- 1. Motivation for the study
- 2. Plume campaign results
- 3. On-board campaign results
- 4. Fugitive campaign results
- 5. Policy recommendations





Methane is a powerful greenhouse gas driving climate change.

The use of methane (LNG) as a marine fuel is rapidly growing.

m Regulations on methane emissions from ships are coming.



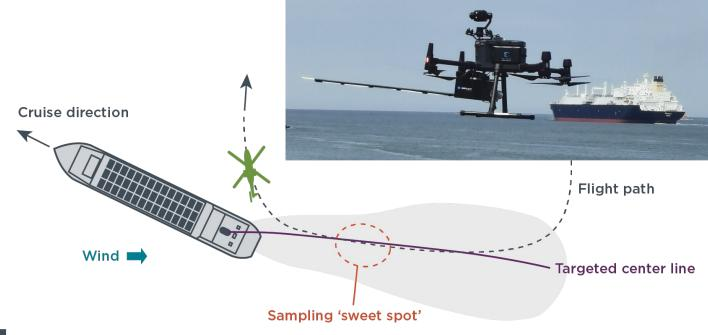
Real-world methane emissions from LNG-fueled ships are poorly understood.



Plume Campaign

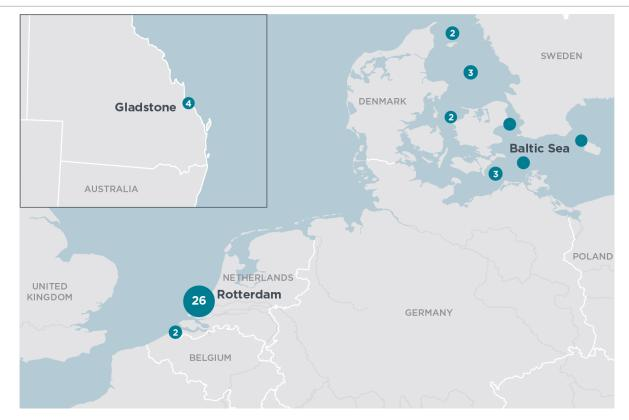


Sniffers were mounted to drones and helicopters

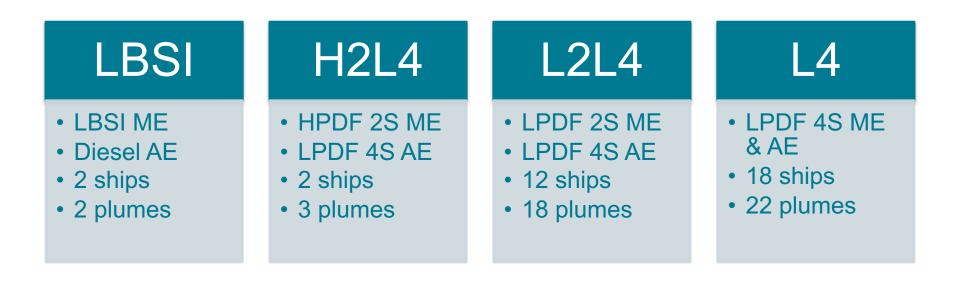




Measured 45 plumes from 34 ships in Europe and Australia



Four engine combinations





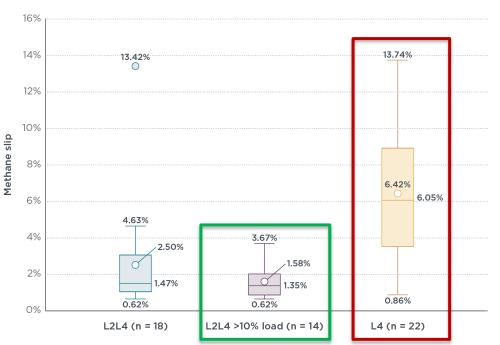
Main findings

L2L4 >10% main engine load emitted the lowest ship-level methane slip.

L4 emitted the highest methane slip.

LBSI & H2L4 require more data.

THE INTERNATIONAL COUNCIL ON CLEAN TRANSPORTATION



Note: Dot shows outliers; whiskers show minimum and maximum (excluding outliers); circle inside box is the average; horizontal line is the median; box is the interquartile range.

Figure ES1. Boxplot of ship-level methane slip for ships with LPDF 2-stroke main engines and LPDF 4-stroke auxiliary engines (L2L4), and ships with only LPDF 4-stroke engines (L4).

8

On-board campaign



Measured the Aurora Botnia ferry between Finland and Sweden

Built 2020; in service 2021

4x 4.8 MW LPDF 4-stroke engines

2 MWh battery





Sensors measured exhaust in the stack



Figure 7. Left: heated probe sampling hot gas from the exhaust after the turbine of main engine 4. Right: the FTIR instrument used to measure the concentrations of CO_2 , CH_4 , and NO_x (NO+NO₂).



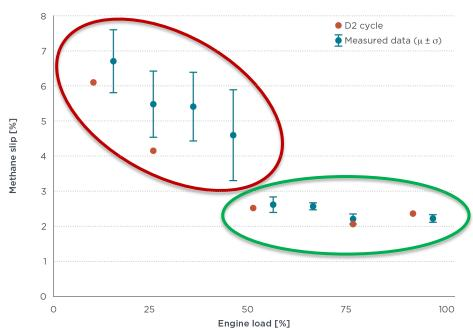
Main findings

Lowest methane slip was measured at ≥ 50% engine load (2-3%)

Higher, more variable methane slip was measured at <50% engine load (4-7%)

 $\rm NO_x$ was 18 g/kWh near 10% load compared to 1.8 g/kWh near 75% load.

Simultaneous drone/stack measurements of CH_4 -to- CO_2 ratio had a correlation (r) of > 0.95.



Note: Results shown when measured on the D2 cycle, which were measured at constant load, and results of all measured data binned by engine load (e.g., the first bar is centered at 15% engine load, the second at 25% engine load, etc.).

Figure ES2. Methane slip measured onboard a roll-on/roll-off passenger ferry with LPDF 4-stroke engines.

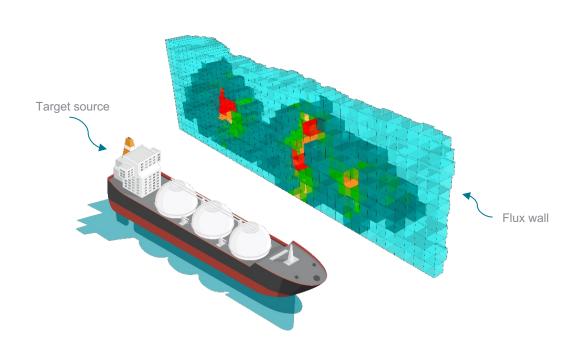


Fugitive campaign



Drone-mounted sensors measured methane while LNG carriers were unloading LNG in Europe

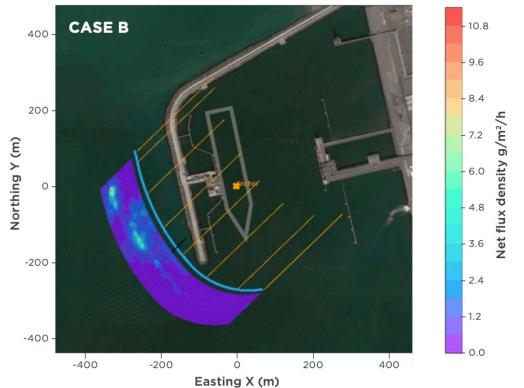






Main findings

Unloading large LNG carriers can result in **fugitive methane emissions of 24– 40 kg/h**, including **8 kg/h of methane slip** from their LPDF 4-stroke engines.





Policy Recommendations





EU policymakers should consider requiring LNG-fueled ships **to plug into shore power** or otherwise eliminate their at-berth emissions.



EU policymakers should consider requiring monitoring, reporting, and verification of methane emissions at LNG storage and refueling points.



IMO policymakers should consider adding a low-load test point to all engine emission certification test cycles.



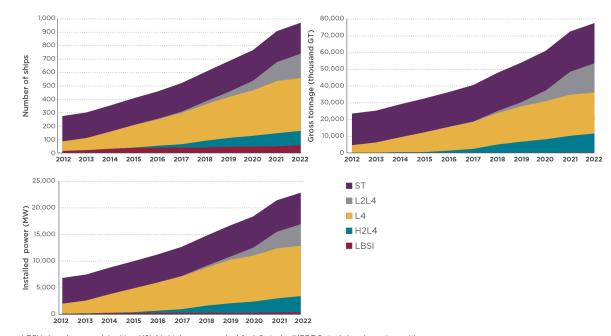
Questions? bryan.comer@theicct.org



Supplemental Slides



Trends in LNG-fueled fleet by engine types



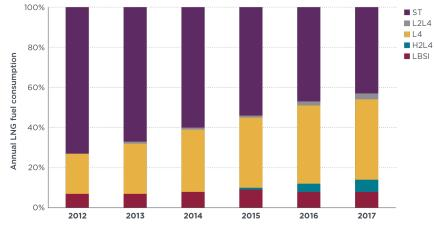


LBSI is lean-burn spark ignition; H2L4 is high-pressure, dual-fuel, 2-stroke (HPDF 2-stroke) main engines with low-pressure, dual-fuel, 4-stroke (LPDF 4-stroke) auxiliary engines; L4 is LPDF 4-stroke for all engines; L2L4 is lowpressure, dual-fuel 2-stroke (LPDF 2-stroke) main engines with LPDF 4-stroke auxiliary engines; ST is steam turbine.

Figure 1. LNG-fueled fleet by number of ships, gross tonnage, and installed engine power, by ship type, for 2012-2022. Source: IHS Markit data as of July 2023.

LNG consumption by engine type

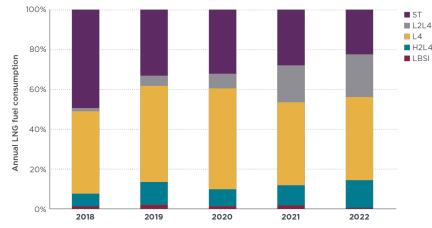
Global LNG fuel consumption 2012-2017



LBSI is lean-burn spark ignition; H2L4 is high-pressure, dual-fuel, 2-stroke (HPDF 2-stroke) main engines with low-pressure, dual-fuel, 4-stroke (LPDF 4-stroke) auxiliary engines; L4 is LPDF 4-stroke for all engines; L2L4 is lowpressure, dual-fuel 2-stroke (LPDF 2-stroke) main engines with LPDF 4-stroke auxiliary engines; ST is steam turbine.

Figure 2. Global LNG fuel consumption by main engine types, 2012–2017. Source: Faber et al. (2020).

EU MRV LNG fuel consumption 2018-2022

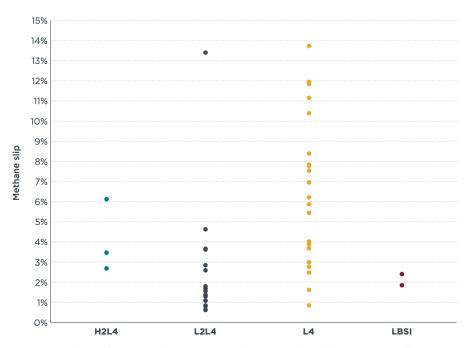


LBSI is lean-burn spark ignition; H2L4 is high-pressure, dual-fuel, 2-stroke (HPDF 2-stroke) main engines with low-pressure, dual-fuel, 4-stroke (LPDF 4-stroke) auxiliary engines; L4 is LPDF 4-stroke for all engines; L2L4 is lowpressure, dual-fuel 2-stroke (LPDF 2-stroke) main engines with LPDF 4-stroke auxiliary engines; ST is steam turbine.

Figure 3. Proportion of LNG fuel consumption by ships reporting to the EU Monitoring Reporting and Verification program, by engine type, 2018–2022. Source: Fuel consumption data from the EU Monitoring Reporting and Verification system paired with engine information from the ICCT's SAVE model (Olmer et al., 2017).



Ship-level methane slip measurements





Note: H2L4 are ships with HPDF 2-stroke main engines and LPDF 4-stroke auxiliary engines; LBSI ships are those with only LBSI LNG-fueled engines; L2L4 are ships with LPDF 2-stroke main engines and LPDF 4-stroke auxiliary engines; L4 are ships are those with only LPDF 4-stroke engines.

Figure 20. Ship-level methane slip from all engine sources measured.

